TOSHIBA LED Lamps

TLBA1100B(T11)

Panel Circuit Indicator

• Surface-mount devices

• $3.2 (L) \times 2.8 (W) \times 1.9 (H) mm$

• Flat-top type

• GaN LED

· Low drive current, high-intensity light emission

• Colors: Blue $\lambda d=465$ nm(typ)

• Pb free reflow soldering is possible

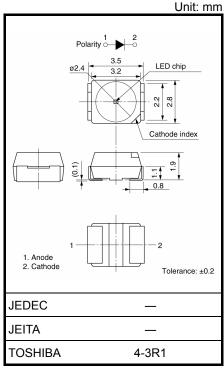
 Applications: automotive use, message signboards, backlighting etc.

• Standard embossed tape packing: T11 (2000/reel)

8-mm tape reel

Color and Material

Product Name	Color	Material
TLBA1100B	Blue	GaN



Weight: 0.035 g (typ.)

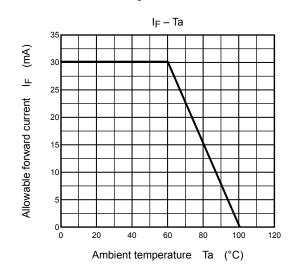
Absolute Maximum Ratings (Ta = 25°C)

Product Name	Forward Current I _F (mA) Please see Note 1	Reverse Voltage V _R (V)	Power Dissipation P _D (mW)	Operation Temperature T _{opr} (°C)	Storage Temperature T _{stg} (°C)
TLBA1100B	30	4	126	−40~100	-40~100

Note: Using continuously under heavy loads (e.g. the application of high temperature/current/voltage and the significant change in temperature, etc.) may cause this product to decrease in the reliability significantly even if the operating conditions (i.e. operating temperature/current/voltage, etc.) are within the absolute maximum ratings.

Please design the appropriate reliability upon reviewing the Toshiba Semiconductor Reliability Handbook ("Handling Precautions"/"Derating Concept and Methods") and individual reliability data (i.e. reliability test report and estimated failure rate, etc).

Note 1: Forward current derating



Electrical Characteristics (Ta = 25°C)

Product Name	Forward Voltage V _F					Current R
	Min	Тур.	Max	lF	Max	V_{R}
TLBA1100B	2.8	3.7	4.2	10	10	4
Unit		٧		mA	μА	V

Optical Characteristics-1 (Ta = 25°C)

Product Name	Luminous Intensity I _V				Available lv rank (Note 2)
Product Name	Min	Тур.	Max	lF	Available iv fallk (Note 2)
TLBA1100B	4	7	20	10	JA / KA / LA
Unit	mcd		mA		

Note 2: The specification as following table is used for Iv classification of LEDs in Toshiba facility.

Each reel includes the same rank LEDs. Let the delivery ratio of each rank be unquestioned.

lv rank				
Rank symbol	Min	Max		
JA	4.0	8.0		
KA	6.3	12.6		
LA	10.0	20.0		
Unit	mcd	mcd		

Optical Characteristics-2 (Ta = 25°C)

	Emission Spectrum							
Product Name	Peak Emission Wavelength λ _p			Δλ	Dominant Wavelength λ_d		Ιϝ	
	Min	Тур.	Max	Тур.	Min	Тур.	Max	, r
TLBA1100B		428	_	60	462	465	472	10
Unit	nm		nm		nm		mA	

Note 3: Caution

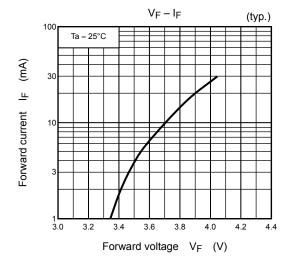
ESD withstand voltage according to MIL STD 883D, Method 3015.7: ≥1000V

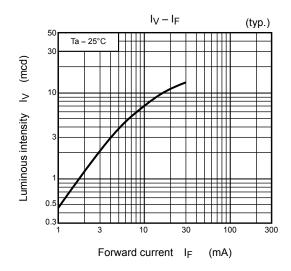
When handling this LED, take the following measures to prevent the LED from being damaged or otherwise adversely affected.

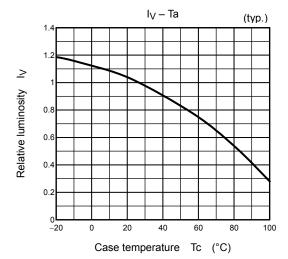
- 1) Use a conductive tablemat and conductive floor mat, and ground the workbench and floor.
- 2) Operators handling laser diodes must be grounded via a high resistance (about $1M\Omega$). A conductive strap is good for this purpose.
- 3) Ground all tools including soldering irons.

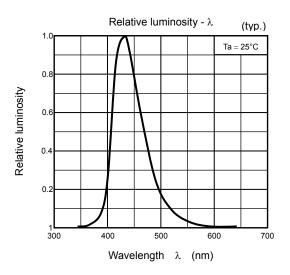
This product is designed as a general display light source usage, and it has applied the measurement standard that matched with the sensitivity of human's eyes. Therefore, it is not intended for usage of functional application (ex. Light source for sensor, optical communication and etc) except general display light source.

TLBA1100B



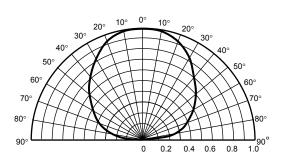






Radiation pattern

3



Packaging

This LED device is packed in an aluminum envelope with a silica gel and a moisture indicator to avoid moisture absorption. The optical characteristics of the devices may be affected by exposure to moisture in the air before soldering and they should therefore be stored under the following conditions:

1. This moisture proof bag may be stored unopened within 12 months at the following conditions. Temperature: $5^{\circ}\text{C}\sim30^{\circ}\text{C}$

Humidity: 90% (max)

- 2. After opening the moisture proof bag, the devices should be assembled within 168 hours in an environment of 5°C to 30°C/60% RH or below.
- 3. If upon opening, the moisture indicator card shows humidity 30% or above (Color of indication changes to pink) or the expiration date has passed, the devices should be baked in taping with reel.

After baking, use the baked devices within 72 hours, but perform baking only once.

Baking conditions: 60±5°C, for 12 to 24 hours.

Expiration date: 12 months from sealing date, which is imprinted on the same side as this label affixed.

- 4. Repeated baking can cause the peeling strength of the taping to change, then leads to trouble in mounting. Furthermore, prevent the devices from being destructed against static electricity for baking of it.
- 5. If the packing material of laminate would be broken, the hermeticity would deteriorate. Therefore, do not throw or drop the packed devices.

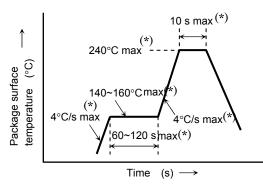
Mounting Method

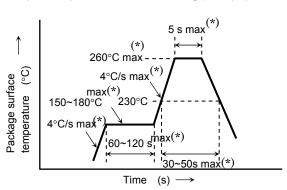
Soldering

Reflow soldering (example)

Temperature profile for Pb soldering (example)

Temperature profile for Pb-free soldering (example)





- The product is evaluated using above reflow soldering conditions. No additional test is performed exceed the condition (i.e. the condition more than (*)MAX values) as a evaluation. Please perform reflow soldering under the above conditions.
- Please perform the first reflow soldering with reference to the above temperature profile and within 168 h of opening the package.
- Second reflow soldering

In case of second reflow soldering should be performed within 168 h of the first reflow under the above conditions.

Storage conditions before the second reflow soldering: 30°C, 60% RH (max)

• Make any necessary soldering corrections manually.

(only once at each soldering point)

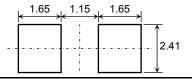
Soldering iron: 25 W

Temperature : 300°C or less Time : within 3 s

 If the product needs to be performed by other soldering method (ex. wave soldering), please contact Toshiba sales representative.

Recommended soldering pattern

Unit: mm



Cleaning

When cleaning is required after soldering, Toshiba recommends the following cleaning solvents. It is confirmed that these solvents have no effect on semiconductor devices in our dipping test (under the recommended conditions). In selecting the one for your actual usage, please perform sufficient review on washing condition, using condition and etc.

ASAHI CLEAN AK-225AES : (made by ASAHI GLASS)

KAO CLEAN TROUGH 750H : (made by KAO)

PINE ALPHA ST-100S : (made by ARAKAWA CHEMICAL)
TOSHIBA TECHNOCARE : (made by GE TOSHIBA SILICONES)

(FRW-17, FRW-1, FRV-100)

Precautions when Mounting

Do not apply force to the plastic part of the LED under high-temperature conditions.

To avoid damaging the LED plastic, do not apply friction using a hard material.

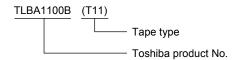
When installing the PCB in a product, ensure that the device does not come into contact with other emponents.

Tape Specifications

1. Product number format

The type of package used for shipment is denoted by a symbol suffix after the product number. The method of classification is as below. (this method, however does not apply to products whose electrical characteristics differ from standard Toshiba specifications)

- (1) Tape Type: T14 (4-mm pitch)
- (2) Example

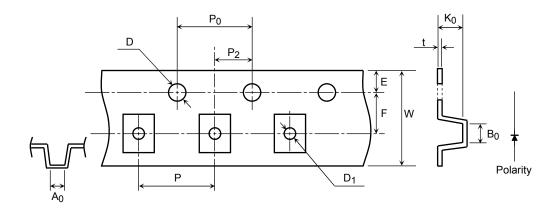


2. Tape dimensions

Unit: mm

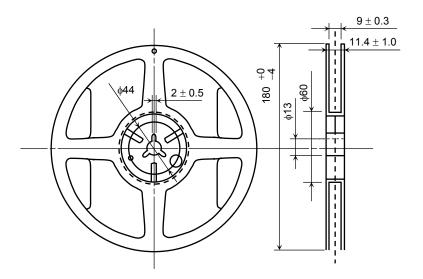
Symbol	Dimension	Tolerance
D	1.5	+0.1/-0
Е	1.75	±0.1
P ₀	4.0	±0.1
t	0.3	±0.05
F	3.5	±0.05
D ₁	1.5	±0.1

Symbol	Dimension	Tolerance
P ₂	2.0	±0.05
W	8.0	±0.3
Р	4.0	±0.1
A ₀	2.9	±0.1
B ₀	3.7	±0.1
K ₀	2.3	±0.1

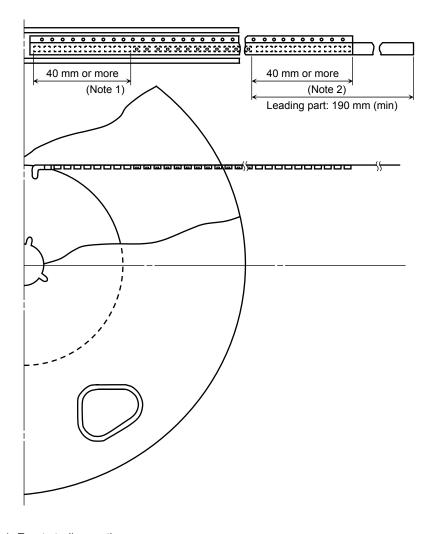


3. Reel dimensions

Unit: mm



4. Leader and trailer sections of tape



6

Note1: Empty trailer section

Note2: Empty leader section

5. Packing display

(1) Packing quantity

Reel	2,000 pcs
Carton	10,000 pcs

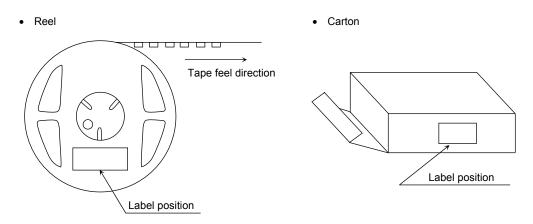
(2) Packing form: Each reel is sealed in an aluminum pack with silica gel.

6. Label format

(1) Example: TLBA1100B (T11)

P/N:				TOSHIBA
TYPE	TLBA1100B		_	
ADDC	(T11)	Q'TY	2,000 pcs	75.5
Lot Num (RANK	nber Key code for TSB SYMBOL)	32C	2000	
Use ui	nder 5-30degC/6-%RH wit	hin 16	8h	
	HS COMPATIBLE		SEAL DAT DIFFUSEI ASSEMBI	D IN *****

(2) Label location



 The aluminum package in which the reel is supplied also has the label attached to center of one side.

RESTRICTIONS ON PRODUCT USE

20070701-EN GENERAL

- The information contained herein is subject to change without notice.
- TOSHIBA is continually working to improve the quality and reliability of its products. Nevertheless, semiconductor devices in general can malfunction or fail due to their inherent electrical sensitivity and vulnerability to physical stress. It is the responsibility of the buyer, when utilizing TOSHIBA products, to comply with the standards of safety in making a safe design for the entire system, and to avoid situations in which a malfunction or failure of such TOSHIBA products could cause loss of human life, bodily injury or damage to property. In developing your designs, please ensure that TOSHIBA products are used within specified operating ranges as set forth in the most recent TOSHIBA products specifications. Also, please keep in mind the precautions and conditions set forth in the "Handling Guide for Semiconductor Devices," or "TOSHIBA Semiconductor Reliability Handbook" etc.
- The TOSHIBA products listed in this document are intended for usage in general electronics applications (computer, personal equipment, office equipment, measuring equipment, industrial robotics, domestic appliances, etc.). These TOSHIBA products are neither intended nor warranted for usage in equipment that requires extraordinarily high quality and/or reliability or a malfunction or failure of which may cause loss of human life or bodily injury ("Unintended Usage"). Unintended Usage include atomic energy control instruments, airplane or spaceship instruments, transportation instruments, traffic signal instruments, combustion control instruments, medical instruments, all types of safety devices, etc.. Unintended Usage of TOSHIBA products listed in his document shall be made at the customer's own risk.
- The products described in this document shall not be used or embedded to any downstream products of which manufacture, use and/or sale are prohibited under any applicable laws and regulations.
- The information contained herein is presented only as a guide for the applications of our products. No
 responsibility is assumed by TOSHIBA for any infringements of patents or other rights of the third parties which
 may result from its use. No license is granted by implication or otherwise under any patents or other rights of
 TOSHIBA or the third parties.
- Please contact your sales representative for product-by-product details in this document regarding RoHS
 compatibility. Please use these products in this document in compliance with all applicable laws and regulations
 that regulate the inclusion or use of controlled substances. Toshiba assumes no liability for damage or losses
 occurring as a result of noncompliance with applicable laws and regulations.

8